SVA Board Financial Update

BRIAN HOLMES & ADRIENE WONG JUNE 27, 2024





Contents



- 1. State Budget Update
- 2. 2024-25 Budget Approval
 - A. Multi-Year Projection
 - B. Multi-Year Cash Flow

State Budget Update & 2024-25 Budget Approval

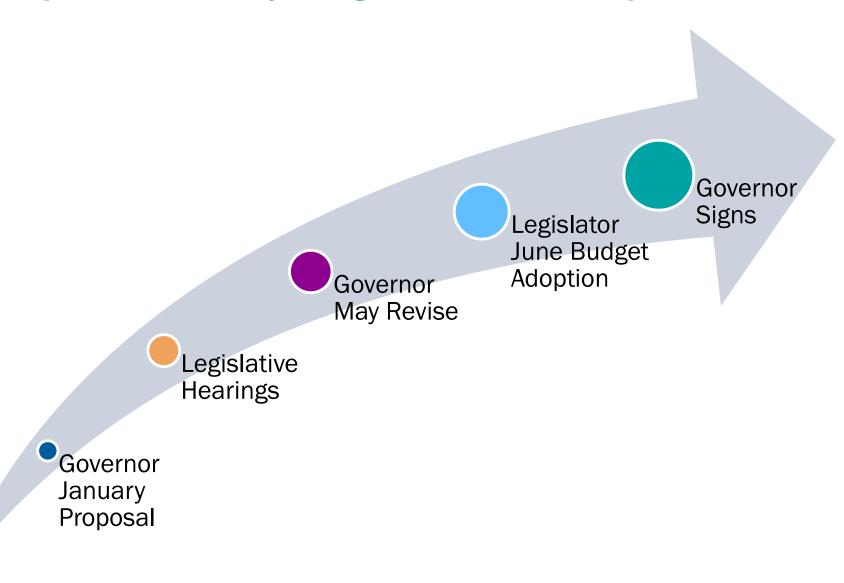




State Budget Process



Iterative process with many changes to Governor's Proposal

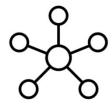


May Revise Highlights





1.07% COLA (up from .76%)



COLA extends to SpEd, Nutrition, MBG, Equity Multiplier, and more



Increased COLA adds ~\$50/ADA

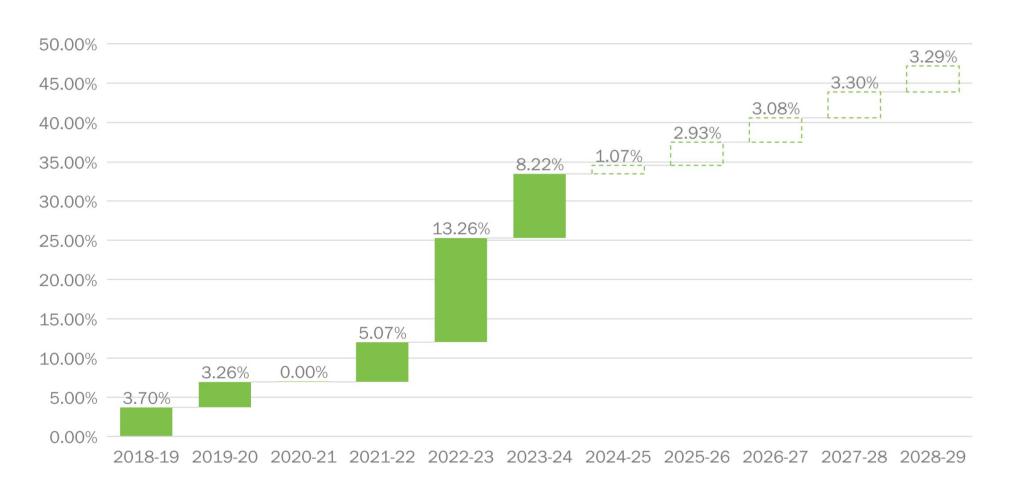


No deferrals, no new programs or funds

CA Historical and Projected LCFF Increase



COLA drops substantially in FY25 and then settles at ~3%



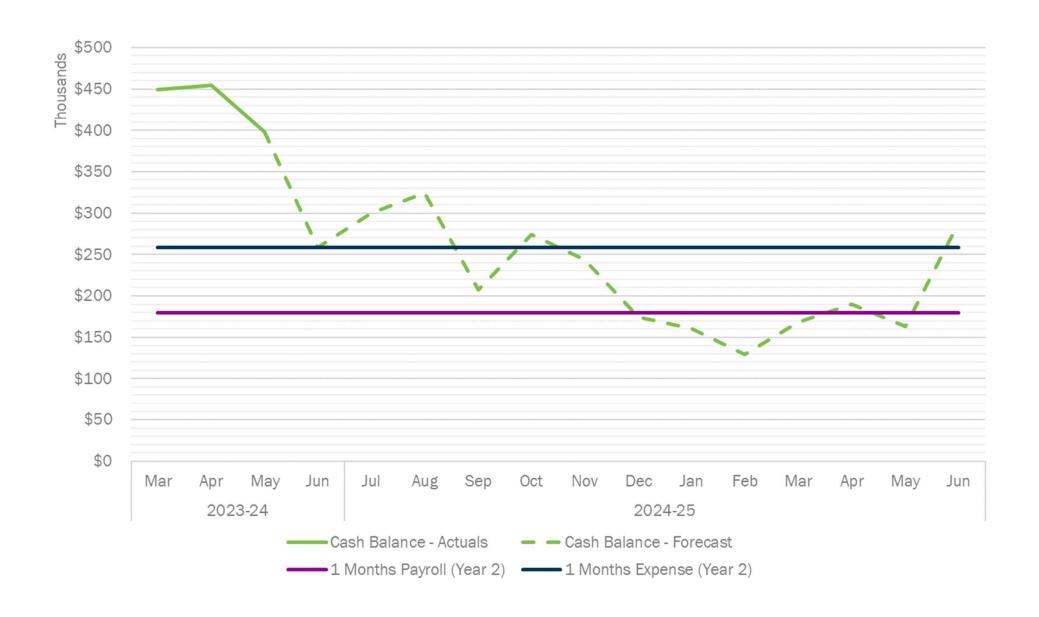
Multi-Year Projection



		2023-24	2024-25	2025-26	2026-27
Revenue			_	_	Projected Budget
	LCFF Entitlement	1,610,706	1,826,947	1,910,451	1,995,946
	Federal Revenue	754,893	517,089	459,665	462,351
	Other State Revenues	650,649	623,387	558,454	567,034
	Local Revenues	-	-	-	-
	Fundraising and Grants	198,000	160,000	160,000	160,000
	Total Revenue	3,214,248	3,127,423	3,088,570	3,185,332
Expenses	Compensation and Benefits	2,162,798	2,156,443	2,180,750	2,232,327
	Books and Supplies	367,369	240,477	208,577	214,174
	Services and Other Operating Expenditures	614,268	609,135	587,898	605,043
	Depreciation	82,345	93,845	93,845	78,511
	Other Outflows	4,500	4,000	3,500	-
	Total Expenses	3,231,280	3,103,900	3,074,570	3,130,056
	Operating Income	(17,032)	23,523	14,001	55,276
	Beginning Balance (Audited)	431,637	414,605	438,127	452,128
	Operating Income	(17,032)	23,523	14,001	55,276
Ending Fund Balance (incl. Depreciation)		414,605	438,127	452,128	507,404
Ending Fund Balance as % of Expenses		12.8%	14.1%	14.7%	16.2%

Multi-Year Cash Flow





Thank you!

ADDITIONAL QUESTIONS? CONTACT US:

Brian Holmes: <u>Brian.Holmes@edtec.com</u>

Adriene Wong: awong@edtec.com



